











FLAT

CORNER

3"x10" FACE		THICKNESS	HEIGHT LENGTH	THICKNESS HEIG	GHT LENGTH	Length HEADER	
UNITE DIMENSIONS	Inches	5/8"	2 7/8" 9 7/8"	5/8" 2.7	/8" 9 7/8"	2 1/2"	
	Milimeters	17	73 251	17 7	3 251	64	
PIECE WEIGHT	lbs	1.146		1.543			
	kg	0.520		0.700			
PIECES PER BOX		24		16			
BOX WEIGHT	lbs	27.5		25.5			
	kg	12.48		11.55			
BOXES PER PALLET		80		75			
PALLETS WEIGHT	lbs	2,200		1,913			
	kg	998		866			
PALLETS PER TRUCK		20		23			
WEIGHT PER TRUCK	lbs	44,006		43,988			
	kg	19,968		19,924			
PIECES / sq ft l ft		sq ft 4.15	1/2" joint (12mm)	l ft 3.6	1/2":	1/2" joint (12mm)	
PIECES / sq m or l m		sq m 44.7		l m 11.8	1/2)		

AVAILABLE BLENDS

Is supplied on request. Upon request with minimum of 600 boxes



Thin Brick Chicago



Thin Brick Colorado



Thin Brick Montana




Thin Brick Georgia



Thin Brick Illinois



Thin Brick Miami




Thin Brick California




Thin Brick Boston



Thin Brick Oregon



Thin Brick Ohio Antique



Thin Brick USED BRICK Style

Each piece varies in texture and shade, making each brick unique, and any project... a WORK OF ART





SPECIAL BLENDS







Thin Brick Kansas




Thin Brick Cancun



Thin Brick Winter London



Thin Brick Vermont II



Thin Catalina

There are differences in color, tonalities and textures between photos and real pieces.

TO KNOW REAL PIECES ASK FOR SAMPLES.

www.clay-pro.com



